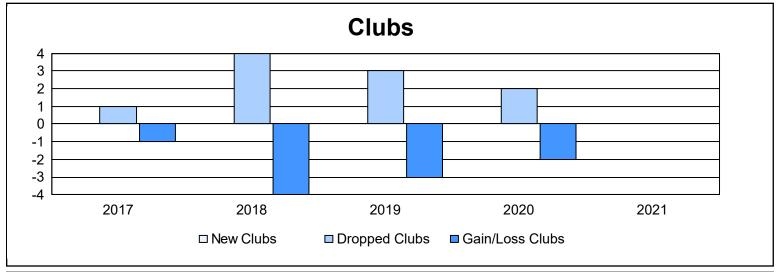
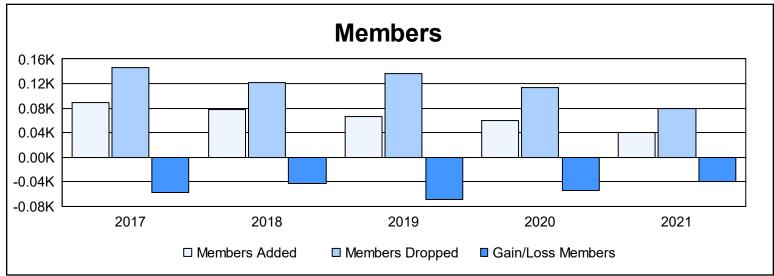
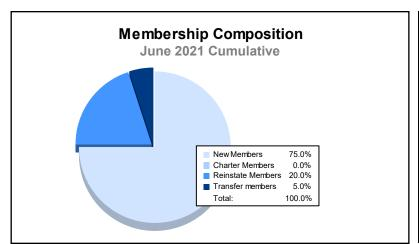
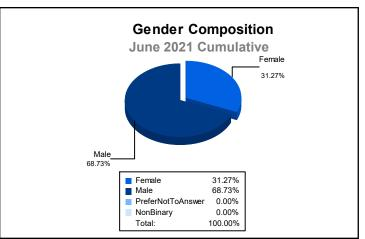
District 11 C1 As of June 2021 Cumulative

Year	New Clubs	Dropped Clubs	Gain/ Loss Clubs	New Members	Charter Members	Reinstate Members	Transfer Members	Total Member Added	Total Members Dropped	Gain/ Loss Members
2016-2017	0	1	-1	80	3	4	2	89	146	-57
2017-2018	0	4	-4	73	1	1	3	78	121	-43
2018-2019	0	3	-3	57	1	3	6	67	136	-69
2019-2020	0	2	-2	49	0	7	3	59	113	-54
2020-2021	0	0	0	30	0	8	2	40	80	-40
Average	0	2	-2	58	1	5	3	67	119	-53









MBR0065 Page 2 of 2 5/10/2022 2:54:03AM